



ANNUAL REPORT 2022



We acknowledge the Wiradjuri People, the Traditional Owners of the land on which we train and operate.

We recognise and celebrate their continuing connection and contribution to culture, Country and community.





# Our Circus Vision & Mission

### **VISION**

To be the pre-eminent centre of contemporary circus in Australia.

### MISSION

To train young people in the artform of circus and create extraordinary new circus works.



# 2022 In Review

#### **January**

Summer workshops at Thredbo Alpine Resort

Under Construction Residency: Harley Mann, Na Djinang Circus Girls with Altitude rehearsals

#### **February**

Full-time Circus Program
– Term 1 begins

Falls Creek Feastival – workshops & performance

Girls with Altitude -The Cube Wodonga

#### March

Girls with Altitude on tour

Circus Passport: Wilcannia residency with Outback Theatre for Young People

#### **April**

Girls with Altitude on tour

Under Construction Residency: Rooke Circus 'Interloper'

#### May

Under Construction Residency: Throw Catch Collective 'Escalate'

#### June

CoCreate – performance at The Cube Wodonga Deckchair Cabaret

#### July

National Training Project

Tempo – The Cube Wodonga and Sydney Opera House

#### August

Circus Passport: Broome & Beagle Bay residency with Sandfly Circus

Big Sky creative development

Announcement of \$3.3M funding for Borderville Theatre

#### September

Deckchair Cabaret

Girls with Altitude – Arts Centre Melbourne

Auditions for 2023 enrolment

Making Tracks residency – Na Djinang Circus

#### October

Under Construction Residency: A Good Catch Circus 'Airborne'

Circus Passport: Wilcannia residency with Outback Theatre for Young People

A Day in the Orchard, Griffith – workshops and performance

#### **November**

Under Construction Residency: Flip Kammerer 'Flip the Kammerer'

Rainbow on the Plains, Hay - workshops

#### **December**

Borderville

- Galah Bar
- Circus Arts Showcase
- Night Flies Showcase
- Circus in the Square: Part I
- Circus in the Square: Part II
- The Grad Show





### Company Statement

Returning to pre-Covid activities was the key to a year that exceeded expectations. The schedule for 2022 had been carefully planned to ensure that if Covid-restrictions allowed, we would hit the ground running with a full pipeline of productions and programs.

It was both challenging and exhilarating to be back on stage, back on the road, and back to unrestricted training and collaboration.

Our year was dominated by four highly successful events - Girls with Altitude on tour and in Melbourne; Tempo at Sydney Opera House; National Training Project with Circa; and our annual festival Borderville. These underpinned our year of 'back to normal' circus training, public classes and community initiatives.

Beginning the year with state borders open once again, we went on tour with Anni Davey's wonderful collaboration with Judy Horacek, Girls with Altitude – three years in the making! Covid and the Covid protocols of each state did impact both the cast and crew, but a comprehensive Covid safety plan ensured everyone was looked after and only one performance was cancelled. Later in the year, the show sold out its season in The Playhouse at the Arts Centre Melbourne. An audience of 13,577 saw the all-female cast of 17 young acrobats over 30 performances in 2022.

Tempo started life as a 15-minute act for Albury-Wodonga's Upstream Festival in 2021. The show then evolved via a schools tour into a full-length work for Sydney Opera House. Director Jake Silvestro crafted a fast-moving ensemble work that wowed Sydney audiences and sold out all 10 performances with a total attendance of 2,608. It paved the way for a renewed partnership committing to the presentation of annual performances at the world's most recognised arts centre.

For the first time, we co-presented our National Training Project with the internationally renowned Circa. This gave the two week winter intensive a new energy and more creative eye, also providing a direct industry connection. All places were sold well in advance.

We reached out to the remote communities of Beagle Bay WA and Wilcannia NSW as part of our ongoing Circus Passport program and performed at a number of local events. Everyone felt good about interacting face to face

Under Construction, our ever growing artist residency program, supported six innovative projects and brought 31 diverse artists into our space. An exciting crucible for new work and inspiring insight into professional practice for our young artists.

In August the Hon. Ben Franklin MLC, NSW Minister for the Arts, announced a game changing grant from the NSW Creative Capital Fund of \$3.3M to build a new performance space and storage facility, extending our existing creative headquarters. The Borderville Theatre will be a flexible 110-seat black box space for education and making circus, opening in December 2023. Apart from many amazing future opportunities, this was a significant vote of confidence in our work from the state government.

Our annual Borderville festival focussed on the community, with generous support from both Albury and Wodonga Councils allowing for free performances in both cities. Every Fruity performed and across all events we attracted a record 9,900 people.

We ended the year with a spectacular Grad Show, farewelling 12 final year students. 10 years in the making for some, this innovative and skilful production, guided by Alex Mizzen in collaboration with our trainers, was an emotional end to a packed 12 months.

By the beginning of 2023, seven recent graduates were working with Cirque du Soleil in Montreal, just one indicator of the quality and international reputation of our circus program, and the incredible dedication and talent of our young artists.

Financially we continued to focus on building capacity and long term sustainability. We maintained good relationships with key stakeholders including government partners, philanthropic trusts and our local business community. Rising costs and supply chain issues squeezed our operational budget and injected some necessary caution into future plans.

Our end of year result is unusually elevated due to the first capital grant payment received from the NSW government for the Borderville Theatre project, which will continue to impact our budget throughout 2023, and a revaluation of our artist accommodation property in South Albury.

We are always stronger together and would like to thank our students, staff, community and board for seeing us through another big year at the circus.



Lara Block CHAIR



Anni Davey ARTISTIC DIRECTOR



Richard Hull CHIEF EXECUTIVE OFFICER

Photos by Nic Fenton, OGA.

8



# **PERFORMANCE**

77

We will make and tour the best shows for children and family audiences.



## Girls with Altitude

**30 Performances** 

13,577 **Attendance** 

**DIRECTOR Anni Davey** 

**CARTOONIST Judy Horacek** 

CIRCUS TRAINERS Ben Lewis, Misha Reale,

Phil Witt, Amy Stuart

VIDEO DESIGNER Bernadette Trench-Thiedeman

LIGHTING DESIGNER Richard Vabre

MUSICAL DIRECTOR Ania Reynolds

SET DESIGNER Bosco Shaw

COSTUME DESIGNER April Dawson

RIGGING DESIGN Simon Yates

RIGGER Daryll John

**RELIGHTER Jacob Shears** 

AV TECHNICIAN Tim Dennis

WARDROBE ASSISTANTS Jo Lancaster, Mozes

STAGE MANAGER Felix Hauge (Regional Tour)

Steph Young (Melbourne)

COMPANY MANAGER Bec Cooen (Regional Tour)

Bek Gibbs (Melbourne)

TECHNICAL DIRECTOR Scott Stoddart

**EXECUTIVE PRODUCER Tahni Froudist** 

Joyous, engaging and life-affirming; a staunchly feminist work that utilises comedy to ensure its political bent is never didactic or contrived but which simultaneously never compromises in its important yet celebratory message.

February 24th - February 26th

March 12th - April 27th

September 14th - 17th

VENUES

The Cube Wodonga

Orange Civic Theatre

Griffith Regional Theatre

Glasshouse Theatre, Port Macquarie

HOTA, Gold Coast

Pilbeam Theatre, Rockhampton

Araluen Theatre, Alice Springs

Riverside Theatre, Parramatta

Ulumbarra Theatre, Bendigo

Bunjil Place, Narre Warren

West Gippsland Arts Centre, Warragul

Arts Centre Melbourne

CAST

Abbey Szakal

Abigail Sandral

Amelia Cole (Regional Tour)

Ava Paydon

Bianca Hall

Chloe Pirie

Claire Braunack

Ella Saabel

Emma Giasoumi

Eryn Beattie

Maya Chynoweth (Melbourne)

Monique Blackie

Natasha Hall

Natasha Meani

Paige-Taylor Stiffe (Regional Tour)

Rachel Phillips (Melbourne)

Taliyah Walsh-Young (Regional Tour)

Taria O'Connor

Tess Spry

CHAPERONES

Ana Alzati Bek Gibbs

Con Giasoumi

Emanjilli Hunt

Ian Paydon

Lara Block

Mara Giourouki

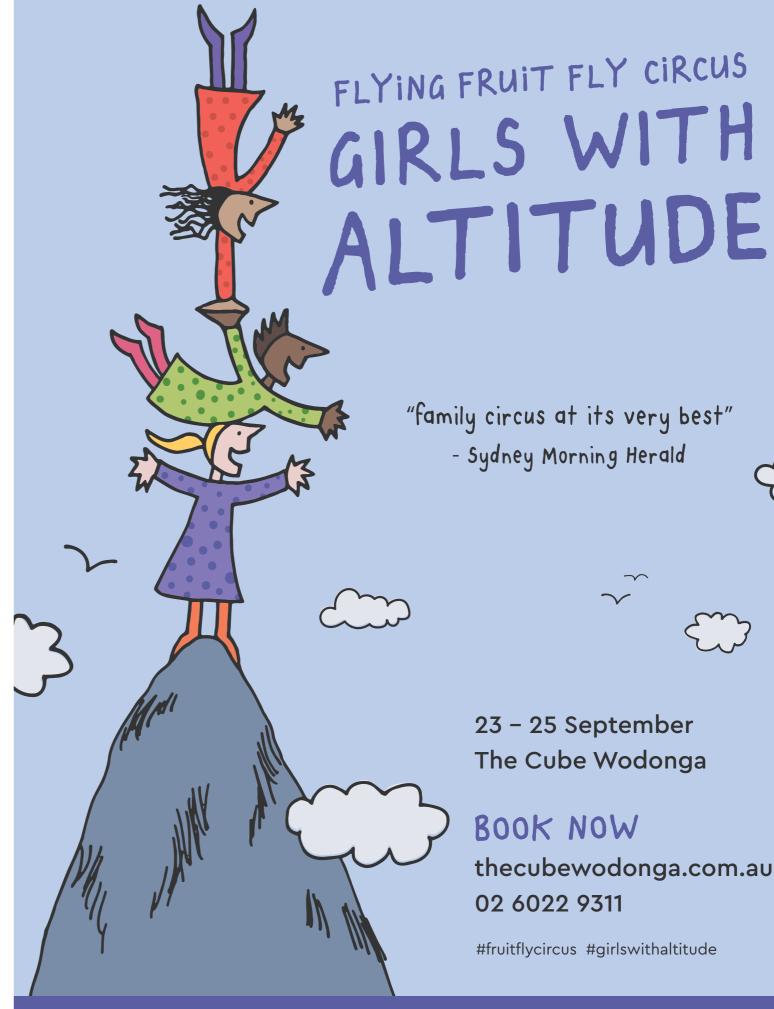
Michelle Lloyd


Natano Fa'anana

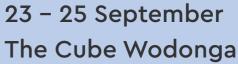
Rachael Gadd

Rachael Szakal

- ARTS HUB







### BOOK NOW

thecubewodonga.com.au 02 6022 9311

#fruitflycircus #girlswithaltitude















### Tempo

ON TOUR

July 1st - 2nd July 10th - 16th

**VENUES** 

The Cube Wodonga Sydney Opera House 13 **Performances** 

2,608 **Attendance** 

**DIRECTOR** 

Jake Silvestro

MUSICAL DIRECTOR

Ania Reynolds

CIRCUS TRAINER

Lauren Shepherd LIGHTING DESIGNER

Kofi Isaacs

COSTUME DESIGNER

April Dawson

RIGGER

Finton Mahony

STAGE MANAGER

Steph Young

ASSOCIATE PRODUCER

Bek Gibbs

TECHNICAL DIRECTOR

Scott Stoddart

CAST

Arthur Hull

Barney Herrmann

Chelsea Quaill

Finn Neill

Jay Rensen

Jacob Kavanagh

Lucie Mariethoz

Nico Pope

Peter Giasoumi

Tal Shemesh

Tameka Rees

Yoav Shemesh

CHAPERONES

Julia Quaill

The Flying Fruit Fly Circus' innovative new show... a circus dream team.

- BORDER MAIL

### **FLYING FRUIT FLY CIRCUS**

Tempo

The Cube Wodonga



thecubewodonga.com.au 02 6022 9311

\*FruitFlyCircus #Tempo


















#### **Galah Bar:** Borderville

Presented by HotHouse Theatre in association with Borderville

PROGRAMMED BY Beck Palmer TECHNICAL DIRECTOR Scott Stoddart STAGE MANAGER Steph Young

PERFORMANCES BY

Arthur Hull Alyce Fisher Flying Fruit Fly Circus Jared Buckley Nick Steain TopSide

#### FLYING FRUIT FLY CIRCUS CAST

Abigail Sandral, Alyssa Lambert, Barney Herrmann, Blake Durnan, Claire Braunack, Eli Jones, Emilia Russell, Emma Giasoumi, Finn Neill, Griffin Castagna, Hudson White, Imogen McDonald, Jacob Kavanagh, Khalan Walsh-Young, Maya Chynoweth, Monique Blackie, Natasha Hall, Tal Shemesh, Tia Young

#### LOCATION

HotHouse Theatre, Wodonga **DATE** December 2nd PERFORMANCES 1

Attendance: 200

#### Circus in the **Square: Part 1**

**DIRECTOR Anni Davey** 

TRAINERS Amber Kaldor, Jake Silvestro, Lauren Shepherd, Scott Neill

COSTUME Lyn Shields. Alex Heien

**RIGGER Simon Yates** 

STAGE MANAGER Steph Young

ASSISTANT STAGE MANAGER

Tameka Rees

CAST Abigail Sandral, Allera Wight, Alyssa Lambert, Ava Hitchcock, Blake Durnan, Caitlin Kellett-Surridge, Emma Giasoumi, Erin McNab,

Etta Gramlick, Finn Neill, Frankie Allison, Fraser Hanssens, Griffin Castagna, Hudson White, Hunter Rush, Imogen McDonald, Jacob Kavanagh, Khalan Walsh-Young, Maya Chynoweth, Monique Blackie, Natasha Hall, Olivia Crawford, Peyton Rose Canning, Ruby Muth, Sophie Norris, Spencer Haberecht, Tal Shemesh, Tahlia Essop, Tia Young, Ysabella Yaxley

**LOCATION** Junction Square, Wodonga **DATE** December 3rd

PERFORMANCES 3

Attendance: 3.000

#### **Night Flies Showcase**

**DIRECTOR Seth Scheuner COORDINATOR Bron Kouw SOUND** Marcela Scheuner, Bek Gibbs TRAINERS Eryn Beattie, Genaveive Neal, Jay Rensen, Kate Muntz, Per Westman, Tracey D'Elton

**CAST** Night Flies Ensemble **LOCATION** Flying Fruit Fly Circus **DATE** December 3rd

Attendance: 253

PERFORMANCE 1

**COSTUME** Lyn Shields

### **Circus Arts Showcase**

**DIRECTOR Tanya Lester COORDINATOR Bron Kouw** 

SOUND Marcela Scheuner, Bek Gibbs TRAINERS Arabella Slattery, Arthur Hull, Bodhi Noonan, Genaveive Neal, Jay Rensen, James Wilson, Per Westman, Rachel Phillips, Rhiannon Ersser, Seth Scheuner, Taria O'Connor, Tracey D'Elton, Zac Saltalamaccia COSTUME Bron Kouw, Alex Heien

**CAST Saturday Circus Arts Students** 

Flying Fruit Fly Circus, Albury

DATE December 3rd PERFORMANCES 4

Attendance: 932

#### Circus in the **Square: Part 2**

**DIRECTOR Anni Davey** 

TRAINERS Misha Reale, Per Westman, Tanya Lester, Tracey D'Elton, Scott Neill RIGGER Simon Yates, Ryan Taplin STAGE MANAGER Jo Lancaster

CAST Abbey Szakal, Astaria Benne-Keeble, Bianca Hall, Chelsea Quaill, Chloe Pirie, Chot Walford, Clancy Rosewarne, Dakota-Rose Denyer, Dakota Skrypczak, Edwina Harrington, Felicity Lyell, Harry McEachern, Imogen Cole, Isabella Turner-Spessot, James Wilson, Lucie Mariethoz, Meghan Edinborough, Nate Klippel, Natasha Meani, Nico Pope, Peter Giasoumi, Rachel Phillips, Rylan McDonald, Tameka Rees, Taria O'Connor, Tom Paydon, Tyce Binding

#### TEENSY TINY TOP

Nicci Wilks with Bev Parker, Nat Dyball LOCATION QEII Square, Albury DATE 8-10 December PERFORMANCES 7

Attendance: 4,990

#### The Grad Show

#### CREATED AND PERFORMED BY

Amelia Cole, Arthur Hull, Ava Paydon, Eryn Beattie, Ewan Schell, Fidel Lancaster-Cole, Jay Rensen, Taliyah Walsh-Young, Tess Spry, Will Ledingham, Yoav Shemesh, and a special mention to Ella Saabel

**OUTSIDE EYES Alex Mizzen** & Byron Hutton

TRAINERS Bec Neill, Jake Silvestro, Ben Lewis

LIGHTING DESIGN Kofi Isaacs **STAGE MANAGER Steph Young** 

**TECHNICAL DIRECTOR Scott Stoddart** 

**SHOW RIGGER Mozes** 

**LOCATION** Flying Fruit Fly Circus DATE December 15th - 17th

PERFORMANCES 3

Attendance: 461

Barney Herrmann, Bianca Hall, Charlotte Pugh, Claire Braunack, Eli Jones, Emilia Russell,

#### **Falls Creek Feastival**

**DIRECTOR Phil Witt** 

TRAINERS Bec Neill & Kate Muntz
TECHNICAL DIRECTOR Scott Stoddart
ASSOCIATE PRODUCER Bek Gibbs

CAST Alicia Sketcher, Angus Foley, Araluen Vonthien, Edwina Harrington, Imogen McDonald, Jacob Kavanagh, James Wilson, Khalan Walsh-Young, Nico Pope, Roscoe Harris Westman

CHAPERONES Letitia Harrington, Caitlin Wilson LOCATION Falls Creek Alpine Resort

DATE February 19th PERFORMANCES 1

Attendance: 2,000

#### **CoCreate**

**DIRECTOR Anni Davey** 

**TRAINER Ben Lewis** 

TECHNICAL DIRECTOR Scott Stoddart

**SHOW RIGGER Simon Yates** 

WARDROBE SUPERVISOR Lyn Shields

CAST Araluen Vonthien, Aysha Guilliamse-Witt, Chot Walford, Clancy Rosewarne, Edwina Harrington, Ewan Schell, Fidel Lancaster-Cole, Hudson White, Imogen McDonald, James Wilson, Khalan Walsh-Young, Maya Chynoweth, Nate Klippel, Rachel Phillips, Rylan McDonald, Tom Paydon

LOCATION The Cube Wodonga

DATE June 4th

PERFORMANCES 1

Attendance: 800

#### **Deckchair Cabaret**

COORDINATED BY Anni Davey

CAST Allera Wight, Amelia Cole, Ava Hitchcock,
Caitlin Kellet-Surridge, Charlotte Pugh, Etta Gramlick,
Dakota-Rose Denyer, Erin McNab, Ewan Schell,
Felicity Lyell, Fidel Lancaster-Cole, Finn Neill, Frankie Allison,
Fraser Hanssens, Hunter Rush, Imogen McDonald,
Jacob Kavanagh, James Wilson, Liam Mooring, Meg
Edinborough, Nico Pope, Olivia Crawford, Peyton-Rose
Canning, Rachel Phillips, Ruby Muth, Sophie Norris,
Spencer Haberecht, Tahlia Essop, Tameka Rees,
Tal Shemesh, Totm Paydon, Will Ledingham, Ysabella Yaxley

LOCATION Flying Fruit Fly Circus DATE June 20th, September 8th

PERFORMANCES 2
Attendance: 250

#### A Day in the Orchard

DIRECTOR & TRAINER Jake Silvestro

**TRAINER Lauren Shepherd** 

ASSOCIATE PRODUCER Bek Gibbs

CAST Aysha Guilliamse-Witt, Dakota-Rose Denyer, Hudson White, Imogen Cole, Khalan Walsh-Young, Nate Klippel, Tom Paydon, Tia Young

CHAPERONE Mel McClure

LOCATION Piccolo Family Farm, Griffith

DATE October 9th PERFORMANCES 2

Workshops - Attendance: 200

#### **Joss Christmas Party**

**DIRECTOR Anni Davey** 

LIGHTING DESIGNER Kris Chainey

**RIGGER Simon Yates** 

**COSTUME** Lyn Shields

TRAINER Amber Kaldor & Lauren Shepherd

CAST Abbey Szakal, Barney Herrmann, Bianca Hall, Chelsea Quaill, Chloe Pirie, Emma Giasoumi, Finn Neill, Hudson White, Jacob Kavanagh, Khalan Walsh-Young, Natasha Hall, Rachel Phillips

**LOCATION** Flying Fruit Fly Circus

**DATE** December 20th

PERFORMANCES 1

Attendance: 30





77

We will be a beacon of excellence for creative learning and circus training.





STUDENTS 82 ENROLLED:

#### Circus in the Square: Part 1, Borderville. Photo by Ian Sutherland

#### **PREPARATION GROUP**

Basic Weekly Training Hours

In the Preparation Group, younger Fruities learn to control and understand their bodies, and are trained in the fundamentals of four major disciplines - balance, acrobatics, aerial and manipulation.

#### **FOUNDATION GROUP**

Basic Weekly

In the Foundation Group students further develop the four disciplines, increase core strength and agility, improve their understanding of body mechanics and begin to concentrate on particular disciplines or apparatus.

#### **DEVELOPMENT GROUP**

Basic Weekly Training Hours

It is in the Development Group that students begin to specialise their training in particular circus apparatus and artistic sensitivities. Each student has an individual training program that is inspired by the natural skills and interest of the student.

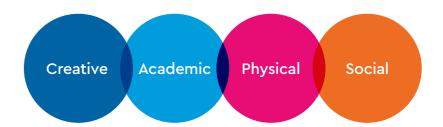
The following elements form an important part of our training program, each aiming to increase the acrobat's awareness and knowledge of circus as an art form and a creative industry, these include:

- (a) Weekly creative training classes working towards informal cabaret performances and presentations;
- (b) Circus Links in addition to the Flying Fruit Fly Circus School curriculum exploring creative and circus related subjects

#### The Spirit of Circus

Our cultural philosophy is based around four key attributes that we prioritise in our program and communication with students, staff and families.

These four attributes are:



Recognising these four attributes is the essence of developing a healthy circus artist. We frame and address these values in our curriculum and positive behaviour programs.

We have created this shared language with our partner academic providers and continue to develop a series of programs that

These four attributes encourage a more holistic, creative and



#### **Certificate III in Circus Arts**

We are the only school in Australia currently delivering this national qualification. Certificate III in Circus Arts provides an entry level vocational qualification in elementary level circus skills and knowledge.

This course is perfect for aspiring circus artists seeking a qualification and as a pathway for further learning. The Certificate III in Circus Arts can be used as preparation for the Certificate IV in Circus Arts and Bachelor of Circus Arts courses at the National Institute for Circus Arts (NICA). Our course is delivered in collaboration with our academic partner Wodonga Senior Secondary College and auspiced by Swinburne University/NICA.

Certificate III in Circus Arts is delivered over two years.

Students: 10

#### **Our Schools**

From years 3-9, our students enjoy exclusive enrolment in the **Flying Fruit Fly Circus School**, situated in a purpose-built facility on the Wodonga Middle Years College Felltimber campus. This specialist school has a team of dedicated and experienced teachers who work closely with our students, supporting them to be successful in their learning and development. In-school training at the circus is incorporated into the curriculum and timetable flexibility allows for rehearsals, touring and other performance commitments.

From years 10–12, students attend the **Wodonga Senior Secondary College**, which provides support and flexibility for our students to maintain their circus education and offers one of the broadest subject ranges in the state.

This unique educational partnership with the Department of Education and Training Victoria ensures our students receive a complete and high quality learning experience during their time with us, never compromising their academic or circus studies.

In 2022 we welcomed a new leader to the Flying Fruit Fly Circus School.

Melanie McClure has been associated with the circus for the last 20 years. Her son Simon joined the full-time circus program in 2004 and is now a member of international company Gravity and Other Myths. Melanie has worked in Wodonga schools for 23 years and intimately understands the importance of a rounded education and the needs of families during their unique journey at FFFC.






# COMMUNITIES

77

We are proud of our regional home and the communities we share it with.



#### **Public Classes**

Our public classes offer an opportunity for everyone in our community to enjoy circus, regardless of age and ability. Tots, senior citizens, and everyone in between can experience the physical, creative and social benefits of circus training.

#### Classes in 2022:

Saturday Circus Arts (age 4–18) Night Flies (age 9–18) Adult Night Flies (age 18+) Opportunity Group (age 6–9) Tots and Pre-School (age 2–6) Fruit Bats (age 55+)

Attendance: 15,418

#### Burranha Bila Buraay

In 2022 the Burranha Bila Buraay program continued despite the ongoing impact for schools from Covid restrictions and teaching staff limitations. James Fallon High School worked with our team to provide workshops on school grounds for both new and returning young people. Some of this year's participants have been a part of the program for over 5 years.

Burranha Bila Buraay provided
First Nations young people with
fortnightly workshops, starting in
Term 2 at the James Fallon campus
and then bringing students into the
FFFC training facility in Term 4. Our
trainers developed participant interest
in circus, engaging them in a physical
activity while building trust and
leadership within the group.

TRAINERS Per Westman, Tracey D'Elton, Dominique Cravero

Attendance: 50

#### **Inside the Circus**

Facilitated by the company manager and acrobats while on tour, Inside the Circus is a unique experience for audience members to see behind the scenes of the circus. Participants get an exclusive look at the performers warming up, chat with the company manager and meet the cast after the show for an exclusive Q&A.

In 2022 we facilitated Inside the Circus experiences throughout the Girls With Altitude regional tour and at Arts Centre Melbourne, and the Tempo season at Sydney Opera House.

Participation: 580

### Community Workshops

In 2022 our training team delivered 14 workshops within our local community as well as additional workshops and circus experiences throughout all our tours.

Connecting with surrounding communities such as Hay, Temora, Falls Creek, Griffith, Tallangatta, and Wagga Wagga, off site and onsite at FFFC.

Our workshops are facilitated by both our senior trainers as well as our FFFC students who learn to teach under direct supervision from our more experienced trainers.

Attendance: 1,130

#### **Circus Passport**

Circus Passport is a program funded by the Australian Government through the Regional Arts Fund. For three years we will connect with regional and remote communities supporting existing circus activities.

In 2022 we worked with Theatre Kimberley as part of their Sandfly Circus workshops in Beagle Bay and Broome. FFFC Trainer Jake Silvestro was in residence there for 3 weeks, and joined by senior students James Wilson and Jay Rensen.

In partnership with Outback Theatre for Young People we collaborated with the community of Wilcannia, NSW. Anni Davey, Alyson Evans, Julie Wilson, Natano Fa'anana and Dylan Singh conducted creative and basic skills workshops and community engagement over 3 weeks in March and October.

Attendance: 200





77

Our Creative Headquarters will meet the needs of the next generation of students, artists and visitors.





#### **Creative Headquarters**

Our building is owned by Albury City Council and leased to us on a secure long-term basis, managed and maintained through a successful partnership arrangement.

This purpose built 1500m2 facility caters for a wide range of acrobatic training. It features a fully equipped training hall rising to a height of 13m, rehearsal studios and modern, brightly coloured offices, amenities and foyer.

#### **Circus House**

Our two units in South Albury provide free or discounted accommodation close to the circus for visiting artists, trainers, directors and professional staff who are working with us on limited engagements. The secondary purpose is to generate income from commercial short-term rentals that contribute to the maintenance and upkeep of the property.

The artist accommodation has increased the organisation's capacity to offer residencies to circus and physical theatre artists and is key to our Under Construction residency program. In 2022 we provided 731 nights of accommodation to artists at no cost. The accommodation was booked for 76 nights for short-term rentals.

#### **Borderville Theatre**

In November 2021 we submitted a successful Expression of Interest to the NSW Government's Creative Capital Fund to extend our facilities in Albury and build a new studio theatre and storeroom.

In April 2022 we submitted the full application and business case. In a highly competitive process, we were thrilled that our vision for a 'new circus theatre' was awarded a grant of \$3.3M.

Joss Construction and JWP Architects were appointed to design and deliver the project, with a total cost of \$3.9M. Albury City, as the landowners, joined as partners providing consent for additional land use and administrative support.

Throughout the remainder of 2022 preliminary works continued, detailed drawings were completed and Development Consent was granted in December.

Construction began in March 2023 with project completion due in November. When announcing the funding in August, NSW Minister for Arts, The Hon Ben Franklin MLC, said;

"The Flying Fruit Fly Circus extension is an important arts infrastructure project that will shape Albury as the premier destination for the development and presentation of contemporary circus works in NSW."





**77** We

We will support the creation of new circus works and be a welcoming destination of choice.



# Under Construction

The Under Construction National Circus Residency Program supports circus artists to develop new work. Support includes cash funding, rehearsal space, accommodation and staff time as required. Our 2022 Under Construction Residents were:

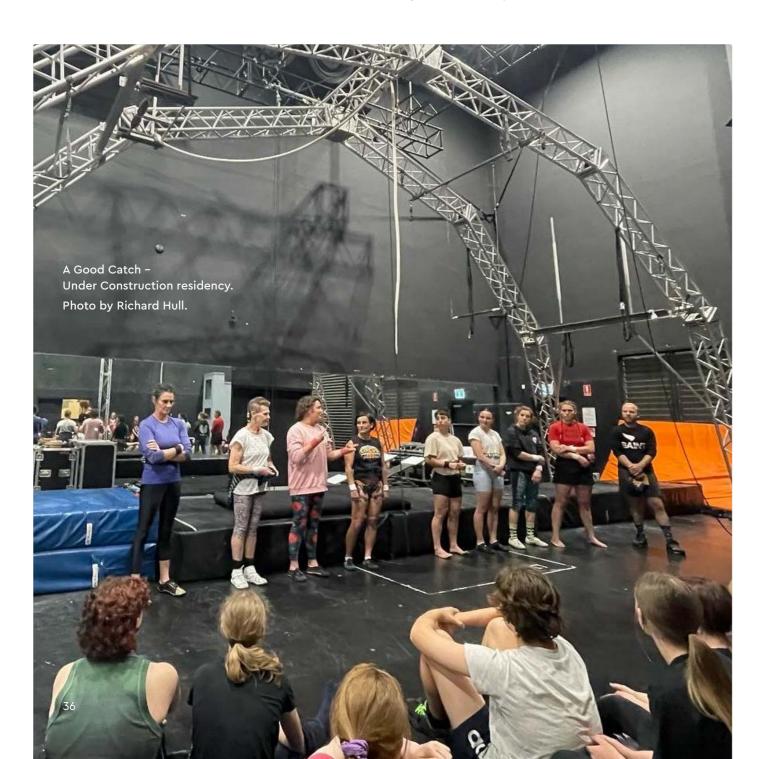
Harley Mann (Na Djinang Circus) – Sertraline Conor Wild, Freyja Wild, Lewis West, Mieke Lizotte (Rooke Circus) – Interloper

Byron Hutton, Richard Sullivan, Sam Kreusler (Throw Catch Collective) - Escalate

Collective Circus - Waitlisted

A Good Catch - Airborne

Flip Kammerer - Flip the Kammerer





## National Training Project

The National Training project is an annual training intensive for students from around the country to train at the Flying Fruit Fly Circus with our core training staff and guest artists.

In 2022 we joined forces with Circa Contemporary
Circus for the first time to present a record-breaking
National Training Project. Circa has pioneered a new
wave of contemporary Australian circus that fuses
movement, dance, theatre and circus, and has become
one of the world's leading performance companies. The
company's work is in high demand around the world and
its exceptional ensembles have toured to more than 40
countries, playing to over 1.5 million people.

The 2022 NTP was attended by students from the ACT, NSW, QLD, SA, VIC and WA. The training team included:

Alex Mizzen (Independent) - Handstands

Alice Muntz (Circa) – Rapid Fire Skills Development

Ashley Youren (Circa) - Rapid Fire Skills Development

Amber Kaldor (FFFC) – Aerial Hoop, Pyramids

Anni Davey (FFFC) - Creative Classes

Bec Neill (FFFC) - Tumble

Ben Lewis (FFFC) - Chinese Pole, Hoop Diving, Straps

Byron Hutton (Independent) - Juggle

Casey Douglas (Independent) - Handstands, Hand to Hand

Dan Power (Independent) - Tissu

Dominique Cravero - Aerial Hoop, Pyramids, Tissu

Marianna Joslin - Tissu, Hand to Hand

Misha Reale (FFFC) - Swinging Cloudswing

Phil Witt (FFFC) - Teeterboard, Tramp Wall

Rhiannon Ersser (FFFC) - Hula

Rowan Heydon-White (Circa) – Rapid Fire Skill Development


Scott Neill (FFFC) - Trampoline, Tramp Wall

Tanya Lester (FFFC) - Static/Double Trapeze

Tracey D'Elton (FFFC) - Handstands, Trampoline

DATE June 27th - July 8th

Attendance: 94



# Open Training

The Open Training program provides free space for senior students, alumni, staff and other circus professionals to explore and improve their practice.

#### Professional artists in 2022 included:

Alicia Sketcher | Amy Clark | April Dawson & Kyle Raftery
Bailey Cooke | Caleb Hope | Claire Bindoff | Cooper Ayton
Daniel McBurnie | Dominique Cravero & Amber Kaldor
Jake Silvestro | Jarrod Takle | Kyle Fowler | Melissa Baker
Michael James | Mitchell Kilsby | Mitchell Watson
Nick Marsack | Rhiannon Ersser | Ronan Jenkinson
Sam Waite | Spenser Inwood | Tyson Wallent

# Sector Partnerships

#### **ARTS8**

We are proud to be a member of the group of eight national centres of arts training excellence with the Australian Ballet School (ABS), Australian Youth Orchestra (AYO), Australian Film Television and Radio School (AFTRS), NAISDA Dance College, Australian National Academy of Music (ANAM), National Institute of Dramatic Arts (NIDA), National Institute of Circus Arts (NICA). In 2022 we attended a number of meetings and Leading Trainer Bec Neill attended the Yagunda Barbindu (Today – Tomorrow) project, an immersive retreat held on country for the leadership of each organisation, to build vital cultural capacity and First Nations understanding.

#### **NICA**

We continued our strong relationship with the National Institute of Circus Arts. Swinburne / NICA continue to auspice our Certificate III, delivered in partnership with Wodonga Senior Secondary College.

#### **Sydney Opera House**

Our production of Tempo in 2022 was the catalyst to renew our partnership with Sydney Opera House. Together, we have committed to co-presenting a season annually, with associated creative learning workshops and the potential to provide live stream or on-demand digital performances.

#### The Cube Wodonga

The Cube continues to be an important partner as the venue where we premiere seasons of our new works before embarking on tours or other city presentations. It ensures we can play to local audiences first. In 2022 we premiered Girls With Altitude at The Cube in February, with 5 performances, and performed a short preview season of Tempo prior to Sydney Opera House.

#### **FEDEC**

We are a full member of FEDEC which is an international network of about 70 members representing secondary, vocational and higher education training institutions as well as information, research and circus arts advocacy, located in more than 20 countries in Europe and beyond. FEDEC is committed to supporting the development and evolution of training, teaching and creation in the field of circus arts.

#### **Arts on Tour**

Arts on Tour continues to be an essential partner for our regional touring work. They assist us to plan tour itineraries, build relationships with our regional presenting partners and develop our funding applications. Arts on Tour provide comprehensive logistical support when we are on the road.

In 2022 they coordinated our national tour of Girls with Altitude and helped us develop a 2024 tour of Tempo, which is awaiting funding confirmation.

38 39



77

We will be a dynamic and financially resilient organisation that proactively reduces our contribution to climate change.



### **Environment**

#### **Students and Staff**

We believe hope is our most fundamental strategy. We want our students and staff to feel empowered and supported to examine their own practice and decision making, with ideas for change filtering throughout our organisation. We also enable visitors, contractors, stakeholders and audiences to understand and minimise their pollution and carbon footprint when engaging with us. We have a ban on single use plastic and multiple recycling stations.

#### **Our Building**

Our building is 13 years old and already benefits from a number of good sustainable design features. In recent years we have installed solar panels and a water tank and fitted LED lights in the training hall. Our Borderville Theatre project will deliver an extension to our existing facilities incorporating the latest environmental features.

#### **Transport**

As the Flying Fruit Fly Circus tours and our schools arrange excursions around the region, Australia and overseas, we continually assess the impact of our traveling and work to minimise carbon impact.

#### **Our Artistic Program**

We continue to tell resonant stories, relevant to our young people and that help to galvanise positive change. Accurate climate and ecological concerns are reflected in our work.

#### Making contemporary circus

We consider each step of the process of creating and producing shows to better understand how we can reduce their environmental impact. We share our learnings with the community and industry and encourage an exchange of ideas.

#### **Decision making**

Environment is a standing agenda item for all meetings, ensuring impact is considered at every level.





# Financial Statements

FOR THE YEAR ENDED 31 DECEMBER 2022

Flying Fruit Fly Foundation Limited and Controlled Entities

ABN 76 007 293 389

Flying Fruit Fly Foundation Limited and Controlled Entities

#### **Statement of Profit or Loss and Other Comprehensive Income**

For the year ended 31 December 2022

		Consolidated		
	Note	2022	2021	
		\$	\$	
Revenue & Income	4	3,657,404	3,088,126	
Employee related expenses		1,959,898	1,860,015	
Depreciation and amortisation	5	55,326	58,063	
Production expenses		517,429	239,139	
Administration expenses		151,767	130,855	
Lease expense	2	250,000	250,000	
Other expenses		345,284	257,999	
Surplus before income tax	_	377,700	292,055	
Income tax expense	1(b) _	-		
Net Surplus for the year		377,700	292,055	
Other Comprehensive Income Items that will not be reclassified to net result:				
Land & buildings revaluation increment	_	303,632		
Total Comprehensive Result for the year	=	681,332	292,055	

The above statement of profit or loss and other comprehensive income comprehensive income should be read in conjunction with the accompanying notes.

44

Flying Fruit Fly Foundation Limited and Controlled Entities

#### **Statement of Financial Position**

As at 31 December 2022

Note   2022   2021   S   S   S   S   S   S   S   S   S			Consolidated		
ASSETS		Note	2022	2021	
Current Assets         6         827,358         1,735,482           Cash and cash equivalents         6         827,358         1,735,482           Trade and other receivables         7         237,833         36,262           Other financial assets         8         325,685         252,395           Inventories         9         4,210         5,424           Other         10         20,382         18,301           Total Current Assets         1,415,468         2,047,864           Non-Current Assets         1         1,633,961         753,360           Total Non-Current Assets         1,633,961         753,360           Total Non-Current Assets         3,049,429         2,801,224           LIABILITIES         3,049,429         2,801,224           Current Liabilities         12         132,388         138,487           Provisions         13         231,976         167,714           Contract liabilities         14         513,710         973,218           Total Current Liabilities         878,074         1,279,419           Non-current Liabilities         30,314         62,096           Total Non-current Liabilities         908,388         1,341,515           Net Asse			\$	\$	
Cash and cash equivalents         6         827,358         1,735,482           Trade and other receivables         7         237,833         36,262           Other financial assets         8         325,685         252,395           Inventories         9         4,210         5,424           Other         10         20,382         18,301           Total Current Assets         1,415,468         2,047,864           Non-Current Assets         11         1,633,961         753,360           Total Non-Current Assets         1,633,961         753,360           Total Assets         3,049,429         2,801,224           LIABILITIES         Trade and other payables         12         132,388         138,487           Provisions         13         231,976         167,714         167,714         201,714	ASSETS				
Trade and other receivables         7         237,833         36,262           Other financial assets         8         325,685         525,395           Inventories         9         4,210         5,424           Other         10         20,382         18,301           Total Current Assets         1,415,468         2,047,864           Non-Current Assets         11         1,633,961         753,360           Total Non-Current Assets         1,633,961         753,360           Total Assets         3,049,429         2,801,224           LIABILITIES         2         132,388         138,487           Provisions         13         231,976         167,714           Contract liabilities         14         513,710         973,218           Total Current Liabilities         878,074         1,279,419           Non-current Liabilities         878,074         1,279,419           Non-current Liabilities         30,314         62,096           Total Non-current Liabilities         30,314         62,096           Total Liabilities         908,388         1,341,515           Net Assets         2,141,041         1,459,709           EQUITY         1,837,209         1,459,509					
Other financial assets Inventories         8         325,685         252,395           Inventories         9         4,210         5,424           Other         10         20,382         18,301           Total Current Assets         1,415,468         2,047,864           Non-Current Assets         3,049,429         2,047,864           Property, plant and equipment         11         1,633,961         753,360           Total Non-Current Assets         3,049,429         2,801,224           LIABILITIES         2         132,388         138,487           Provisions         13         231,976         167,714           Contract liabilities         12         132,388         138,487           Provisions         13         231,976         167,714           Contract liabilities         878,074         1,279,419           Non-current Liabilities         878,074         1,279,419           Non-current Liabilities         30,314         62,096           Total Non-current Liabilities         908,388         1,341,515           Net Assets         2,141,041         1,459,709           EQUITY         1,837,209         1,459,509           Asset revaluation reserve         303,632	Cash and cash equivalents	6			
Inventories		7			
Other         10         20,382         18,301           Total Current Assets         1,415,468         2,047,864           Non-Current Assets         11         1,633,961         753,360           Total Non-Current Assets         1,633,961         753,360           Total Assets         3,049,429         2,801,224           LIABILITIES         2         132,388         138,487           Provisions         13         231,976         167,714           Contract Liabilities         14         513,710         973,218           Total Current Liabilities         878,074         1,279,419           Non-current Liabilities         878,074         1,279,419           Non-current Liabilities         30,314         62,096           Total Non-current Liabilities         908,388         1,341,515           Net Assets         2,141,041         1,459,709           EQUITY         Retained profits         1,837,209         1,459,509           Asset revaluation reserve         303,632         -           Settlement funds         200         200					
Non-Current Assets         1,415,468         2,047,864           Non-Current Assets         1         1,633,961         753,360           Total Non-Current Assets         1,633,961         753,360           Total Assets         3,049,429         2,801,224           LIABILITIES           Current Liabilities         12         132,388         138,487           Provisions         13         231,976         167,714           Contract liabilities         14         513,710         973,218           Total Current Liabilities         878,074         1,279,419           Non-current Liabilities         30,314         62,096           Total Non-current Liabilities         30,314         62,096           Total Liabilities         908,388         1,341,515           Net Assets         2,141,041         1,459,709           EQUITY         Retained profits         1,837,209         1,459,509           Asset revaluation reserve         303,632         -           Settlement funds         200         200	Inventories	9	4,210	5,424	
Non-Current Assets           Property, plant and equipment         11         1,633,961         753,360           Total Non-Current Assets         1,633,961         753,360           Total Assets         3,049,429         2,801,224           LIABILITIES         Current Liabilities           Trade and other payables         12         132,388         138,487           Provisions         13         231,976         167,714           Contract liabilities         14         513,710         973,218           Total Current Liabilities         878,074         1,279,419           Non-current Liabilities         878,074         1,279,419           Non-current Liabilities         30,314         62,096           Total Non-current Liabilities         30,314         62,096           Total Liabilities         908,388         1,341,515           Net Assets         2,141,041         1,459,709           EQUITY         Retained profits         1,837,209         1,459,509           Asset revaluation reserve         303,632         -           Settlement funds         200         200	Other	10	20,382	18,301	
Property, plant and equipment         11         1,633,961         753,360           Total Non-Current Assets         1,633,961         753,360           Total Assets         3,049,429         2,801,224           LIABILITIES         Current Liabilities           Trade and other payables         12         132,388         138,487           Provisions         13         231,976         167,714           Contract liabilities         14         513,710         973,218           Total Current Liabilities         878,074         1,279,419           Non-current Liabilities         30,314         62,096           Total Non-current Liabilities         30,314         62,096           Total Liabilities         908,388         1,341,515           Net Assets         2,141,041         1,459,709           EQUITY         Retained profits         1,837,209         1,459,509           Asset revaluation reserve         303,632         -           Settlement funds         200         200	Total Current Assets	<del>-</del>	1,415,468	2,047,864	
Total Non-Current Assets         1,633,961         753,360           Total Assets         3,049,429         2,801,224           LIABILITIES         Current Liabilities         12         132,388         138,487           Provisions         13         231,976         167,714           Contract liabilities         14         513,710         973,218           Total Current Liabilities         878,074         1,279,419           Non-current Liabilities         30,314         62,096           Total Non-current Liabilities         30,314         62,096           Total Liabilities         908,388         1,341,515           Net Assets         2,141,041         1,459,709           EQUITY         Retained profits         1,837,209         1,459,509           Asset revaluation reserve         303,632         -           Settlement funds         200         200	Non-Current Assets				
Total Assets         3,049,429         2,801,224           LIABILITIES           Current Liabilities         Trade and other payables         12         132,388         138,487           Provisions         13         231,976         167,714           Contract liabilities         14         513,710         973,218           Total Current Liabilities         878,074         1,279,419           Non-current Liabilities         30,314         62,096           Total Non-current Liabilities         30,314         62,096           Total Liabilities         908,388         1,341,515           Net Assets         2,141,041         1,459,709           EQUITY         Retained profits         1,837,209         1,459,509           Asset revaluation reserve         303,632         -           Settlement funds         200         200	Property, plant and equipment	11	1,633,961	753,360	
LIABILITIES         Current Liabilities         Trade and other payables       12       132,388       138,487         Provisions       13       231,976       167,714         Contract liabilities       14       513,710       973,218         Total Current Liabilities       878,074       1,279,419         Non-current Liabilities       30,314       62,096         Total Non-current Liabilities       30,314       62,096         Total Liabilities       908,388       1,341,515         Net Assets       2,141,041       1,459,709         EQUITY       Retained profits       1,837,209       1,459,509         Asset revaluation reserve       303,632       -         Settlement funds       200       200	Total Non-Current Assets	<del>-</del>	1,633,961	753,360	
Current Liabilities         Trade and other payables       12       132,388       138,487         Provisions       13       231,976       167,714         Contract liabilities       14       513,710       973,218         Non-current Liabilities         Provisions       15       30,314       62,096         Total Non-current Liabilities       30,314       62,096         Total Liabilities       908,388       1,341,515         Net Assets       2,141,041       1,459,709         EQUITY       Equity         Retained profits       1,837,209       1,459,509         Asset revaluation reserve       303,632       -         Settlement funds       200       200	Total Assets	_	3,049,429	2,801,224	
Trade and other payables       12       132,388       138,487         Provisions       13       231,976       167,714         Contract liabilities       14       513,710       973,218         Non-current Liabilities       Provisions       15       30,314       62,096         Total Non-current Liabilities       30,314       62,096         Total Liabilities       908,388       1,341,515         Net Assets       2,141,041       1,459,709         EQUITY         Retained profits       1,837,209       1,459,509         Asset revaluation reserve       303,632       -         Settlement funds       200       200	LIABILITIES				
Provisions         13         231,976         167,714           Contract liabilities         14         513,710         973,218           Non-current Liabilities           Provisions         15         30,314         62,096           Total Non-current Liabilities         30,314         62,096           Total Liabilities         908,388         1,341,515           Net Assets         2,141,041         1,459,709           EQUITY         EQUITY           Retained profits         1,837,209         1,459,509           Asset revaluation reserve         303,632         -           Settlement funds         200         200	Current Liabilities				
Contract liabilities         14         513,710         973,218           Total Current Liabilities         878,074         1,279,419           Non-current Liabilities         30,314         62,096           Total Non-current Liabilities         30,314         62,096           Total Liabilities         908,388         1,341,515           Net Assets         2,141,041         1,459,709           EQUITY         Equity         1,837,209         1,459,509           Asset revaluation reserve         303,632         -           Settlement funds         200         200	Trade and other payables	12	132,388	138,487	
Non-current Liabilities         878,074         1,279,419           Non-current Liabilities         30,314         62,096           Total Non-current Liabilities         30,314         62,096           Total Liabilities         908,388         1,341,515           Net Assets         2,141,041         1,459,709           EQUITY         Retained profits		13	231,976	167,714	
Non-current Liabilities           Provisions         15         30,314         62,096           Total Non-current Liabilities         30,314         62,096           Total Liabilities         908,388         1,341,515           Net Assets         2,141,041         1,459,709           EQUITY         Retained profits         1,837,209         1,459,509           Asset revaluation reserve         303,632         -           Settlement funds         200         200	Contract liabilities	14	513,710	973,218	
Provisions         15         30,314         62,096           Total Non-current Liabilities         30,314         62,096           Total Liabilities         908,388         1,341,515           Net Assets         2,141,041         1,459,709           EQUITY         Retained profits	Total Current Liabilities	<del>-</del>	878,074	1,279,419	
Total Non-current Liabilities         30,314         62,096           Total Liabilities         908,388         1,341,515           Net Assets         2,141,041         1,459,709           EQUITY         Retained profits         1,837,209         1,459,509           Asset revaluation reserve         303,632         -           Settlement funds         200         200	Non-current Liabilities				
Total Liabilities         908,388         1,341,515           Net Assets         2,141,041         1,459,709           EQUITY         Setained profits         1,837,209         1,459,509           Asset revaluation reserve         303,632         -           Settlement funds         200         200	Provisions	15	30,314	62,096	
Net Assets         2,141,041         1,459,709           EQUITY         Setained profits         1,837,209         1,459,509           Asset revaluation reserve         303,632         -           Settlement funds         200         200	Total Non-current Liabilities	<del>-</del>	30,314	62,096	
EQUITY           Retained profits         1,837,209         1,459,509           Asset revaluation reserve         303,632         -           Settlement funds         200         200	Total Liabilities	_	908,388	1,341,515	
Retained profits       1,837,209       1,459,509         Asset revaluation reserve       303,632       -         Settlement funds       200       200	Net Assets	_	2,141,041	1,459,709	
Retained profits       1,837,209       1,459,509         Asset revaluation reserve       303,632       -         Settlement funds       200       200					
Asset revaluation reserve 303,632 - Settlement funds 200 200	· ·				
Settlement funds 200 200				1,459,509	
				-	
Total Equity 2,141,041 1,459,709		_			
	Total Equity	_	2,141,041	1,459,709	

The above statement of financial position should be read in conjunction with the accompanying notes.

Flying Fruit Fly Foundation Limited and Controlled Entities

#### **Statement of Changes in Equity**

For the year ended 31 December 2022

		Consolidated			
	Note	Retained Profits	Asset Revaluation Reserve	Settlement Funds	Total
		\$	\$	\$	\$
Balance as at 1 January 2021		1,167,454	-	200	1,167,654
Surplus for the year		292,055	-	-	292,055
Balance as at 31 December 2021		1,459,509	-	200	1,459,709
Land & buildings revaluation increment		-	303,632	-	303,632
Surplus for the year		377,700	-	-	377,700
Balance as at 31 December 2022	,	1,837,209	303,632	200	2,141,041

The above statement of changes in equity should be read in conjunction with the accompanying notes.

Flying Fruit Fly Foundation Limited and Controlled Entities

#### **Statement of Cash Flows**

For the year ended 31 December 2022


Cash Flows from Operating Activities         2022         2021           Receipts from grants and patrons         2,736,912         3,063,708           Payments to suppliers and employees         (2,948,864)         (2,462,825)           Interest received         3,083         17,496           Net cash inflow/(outflow) from operating activities         (208,869)         618,379           Cash Flows from Investing Activities         (632,295)         (29,651)           Payments for property, plant and equipment         (632,295)         (29,651)           Purchase of investments         (66,960)         (422,895)           Proceeds from investments         (699,255)         (282,046)           Net cash inflow/(outflow) from investing activities         (699,255)         (282,046)           Net Increase/(Decrease) in Cash Held         (908,124)         336,333           Cash at the beginning of the financial year         1,735,482         1,399,149           Cash at the End of the Financial Year         6         827,358         1,735,482			Consolidated		
Cash Flows from Operating Activities Receipts from grants and patrons Payments to suppliers and employees  (2,948,864) (2,462,825) (211,952) (200,883)  Interest received Assay 17,496 Net cash inflow/(outflow) from operating activities  Payments for property, plant and equipment Purchase of investments Proceeds from investments Proceeds from investments Proceeds from investments Pet cash inflow/(outflow) from investing activities  Ret cash inflow/(outflow) from investing activities Payments for property, plant and equipment Purchase of investments (66,960) (422,895) Proceeds from investments (699,255) (282,046)  Net cash inflow/(outflow) from investing activities  Net Increase/(Decrease) in Cash Held (908,124) 336,333  Cash at the beginning of the financial year		Note	2022	2021	
Receipts from grants and patrons       2,736,912       3,063,708         Payments to suppliers and employees       (2,948,864)       (2,462,825)         (211,952)       600,883         Interest received       3,083       17,496         Net cash inflow/(outflow) from operating activities       (208,869)       618,379         Cash Flows from Investing Activities       Payments for property, plant and equipment       (632,295)       (29,651)         Purchase of investments       (66,960)       (422,895)         Proceeds from investments       -       170,500         Net cash inflow/(outflow) from investing activities       (699,255)       (282,046)         Net Increase/(Decrease) in Cash Held       (908,124)       336,333         Cash at the beginning of the financial year       1,735,482       1,399,149			\$	\$	
Payments to suppliers and employees         (2,948,864)         (2,462,825)           Interest received         3,083         17,496           Net cash inflow/(outflow) from operating activities         (208,869)         618,379           Cash Flows from Investing Activities         Payments for property, plant and equipment         (632,295)         (29,651)           Purchase of investments         (66,960)         (422,895)           Proceeds from investments         -         170,500           Net cash inflow/(outflow) from investing activities         (699,255)         (282,046)           Net Increase/(Decrease) in Cash Held         (908,124)         336,333           Cash at the beginning of the financial year         1,735,482         1,399,149	Cash Flows from Operating Activities				
Interest received 3,083 17,496 Net cash inflow/(outflow) from operating activities (208,869) 618,379  Cash Flows from Investing Activities Payments for property, plant and equipment (632,295) (29,651) Purchase of investments (66,960) (422,895) Proceeds from investments - 170,500  Net cash inflow/(outflow) from investing activities (699,255) (282,046)  Net Increase/(Decrease) in Cash Held (908,124) 336,333  Cash at the beginning of the financial year 1,735,482 1,399,149	Receipts from grants and patrons		2,736,912	3,063,708	
Interest received 3,083 17,496 Net cash inflow/(outflow) from operating activities (208,869) 618,379  Cash Flows from Investing Activities Payments for property, plant and equipment (632,295) (29,651) Purchase of investments (66,960) (422,895) Proceeds from investments - 170,500  Net cash inflow/(outflow) from investing activities (699,255) (282,046)  Net Increase/(Decrease) in Cash Held (908,124) 336,333  Cash at the beginning of the financial year 1,735,482 1,399,149	Payments to suppliers and employees		(2,948,864)	(2,462,825)	
Net cash inflow/(outflow) from operating activities  Cash Flows from Investing Activities  Payments for property, plant and equipment Purchase of investments Proceeds from investments Proceeds from investments Proceeds from investments  Net cash inflow/(outflow) from investing activities  Net Increase/(Decrease) in Cash Held  Cash at the beginning of the financial year  (208,869) (29,651) (29,651) (66,960) (422,895) (66,960) (422,895) (699,255) (282,046)  Net Increase/(Decrease) in Cash Held  (908,124) (908,124) (1,399,149)			(211,952)	600,883	
Net cash inflow/(outflow) from operating activities  Cash Flows from Investing Activities Payments for property, plant and equipment Purchase of investments Proceeds from investments Proceeds from investments  Net cash inflow/(outflow) from investing activities  Net Increase/(Decrease) in Cash Held  Cash at the beginning of the financial year  (208,869) (29,651) (29,651) (66,960) (422,895) (66,960) (422,895) (699,255) (282,046)  Net Increase/(Decrease) in Cash Held  (908,124) (908,124) (1,399,149)					
Cash Flows from Investing Activities Payments for property, plant and equipment Purchase of investments (632,295) (29,651) (66,960) (422,895) Proceeds from investments - 170,500  Net cash inflow/(outflow) from investing activities (699,255) (282,046)  Net Increase/(Decrease) in Cash Held (908,124) 336,333  Cash at the beginning of the financial year 1,735,482 1,399,149	Interest received		3,083	17,496	
Payments for property, plant and equipment Purchase of investments Proceeds from investments  Net cash inflow/(outflow) from investing activities  Net Increase/(Decrease) in Cash Held  Cash at the beginning of the financial year  (632,295) (29,651) (422,895) (70,500) (699,255) (282,046) (282,046) (282,046) (282,046)	Net cash inflow/(outflow) from operating activities	_	(208,869)	618,379	
Payments for property, plant and equipment Purchase of investments Proceeds from investments  Net cash inflow/(outflow) from investing activities  Net Increase/(Decrease) in Cash Held  Cash at the beginning of the financial year  (632,295) (29,651) (422,895) (70,500) (699,255) (282,046) (282,046) (282,046) (282,046)					
Purchase of investments (66,960) (422,895) Proceeds from investments - 170,500  Net cash inflow/(outflow) from investing activities (699,255) (282,046)  Net Increase/(Decrease) in Cash Held (908,124) 336,333  Cash at the beginning of the financial year 1,735,482 1,399,149	Cash Flows from Investing Activities				
Proceeds from investments - 170,500  Net cash inflow/(outflow) from investing activities (699,255) (282,046)  Net Increase/(Decrease) in Cash Held (908,124) 336,333  Cash at the beginning of the financial year 1,735,482 1,399,149	Payments for property, plant and equipment		(632,295)	(29,651)	
Net cash inflow/(outflow) from investing activities(699,255)(282,046)Net Increase/(Decrease) in Cash Held(908,124)336,333Cash at the beginning of the financial year1,735,4821,399,149	Purchase of investments		(66,960)	(422,895)	
Net Increase/(Decrease) in Cash Held (908,124) 336,333  Cash at the beginning of the financial year 1,735,482 1,399,149	Proceeds from investments		-	170,500	
Net Increase/(Decrease) in Cash Held (908,124) 336,333  Cash at the beginning of the financial year 1,735,482 1,399,149		_			
Cash at the beginning of the financial year 1,735,482 1,399,149	Net cash inflow/(outflow) from investing activities	_	(699,255)	(282,046)	
Cash at the beginning of the financial year 1,735,482 1,399,149					
	Net Increase/(Decrease) in Cash Held		(908,124)	336,333	
Cash at the End of the Financial Year         6         827,358         1,735,482	Cash at the beginning of the financial year		1,735,482	1,399,149	
Cash at the End of the Financial Year 6 827,358 1,735,482		_			
	Cash at the End of the Financial Year	6	827,358	1,735,482	

47

46



We will be a place where the best in the industry aspire to work and collaborate.



### People

#### **2022 Circus Personnel**

Resident Trainer Amber Kaldor Artistic Director Anni Davey Leading Trainer Bec Neill Associate Producer Bek Gibbs

**Leading Trainer** Ben Lewis

Public Programs Administrator Bron Kouw Finance Officer (Findex) Cathy Williams

NTP Coordinator/Circus Programs Administrator Daniel McBurnie

Casual Trainer Dominique Cravero School Liaison Officer Don Gargan Executive Officer Donna Baldwin Casual Trainer Genaveive Neal Resident Trainer Jake Silvestro

Property and Maintenance Coordinator Julie Wilson

Casual Trainer Kate Muntz

**Resident Trainer** Jo Lancaster

Resident Trainer/Injury Management Lauren Shepherd

Wardrobe Supervisor Lyn Shields Resident Trainer Misha Reale Casual Trainer Natalie Dyball Resident Trainer Per Westman Resident Trainer Phillip Witt

Administration Assistant/Casual Trainer Rhiannon Ersser

Chief Executive Officer Richard Hull

Resident Trainer Scott Neill
Technical Director Scott Stoddart
Resident Trainer Seth Scheuner
Resident Rigger Simon Yates
Executive Producer Tahni Froudist

Public Programs Coordinator Tanya Lester

Resident Trainer Tracey D'Elton

#### **2022 School Personnel**

**Teacher** Adrian Ried

Teacher Derek Bowey (WSSC)

**Teacher** James Foley

Teacher Jan Johnson

**Administrator** Jan White **Leader** Melanie McClure

Executive Principal Vern Hilditch (WSSC)

#### **2022 Guest Personnel**

Alex Heien Alex Mizzen Alex Pirie Alyce Fisher

Amy Stuart Ania Reynolds

April Dawson

Bernadette Trench-Thiedeman

Bec Cooen Byron Hutton Casey Douglas Daniel Power

Daryll John Dylan Singh Emma Valente

Felix Hauge Finton Mahony Jack Manson

Jacob Shears Judy Horacek

Kofi Isaacs Kris Chainey Kylie Simpson

Marcela Scheuner Marianna Joslin

Mozes

Natano Fa'anana Nicci Wilks Nick Hutchinson Richard Vabre Ryan Taplin

Steph Young

Tim Dennis

#### **Life Members**

Audray Banfield

Kath Dobson

Karen Donnelly

Mara Giourouki

Heather Heather

David Lester

Guang Rong Lu

Trevor Matthews

Dr Jane Mullett

Jacqui Nelson

Charles Parkinson

John Paxinos

Robert 'Bomber' Perrier

Jim Saleeba

**Rob Scott** 

Faye Stevens

Kim Walker

Elizabeth Walsh

In loving memory of Neil McDermott

#### **Board of Directors**

Dianne McGrath (Treasurer)

Glenn Mancer

James Jenkins

Lara Block (Chair)

Mary Harvey

Margaret Murray

Marguerite Pepper Nicholas Marks

Vern Hilditch



50



We gratefully acknowledge the financial support from local, state and federal governments, sponsors and individual donors.



### **Partners**

#### Government

Australian Government Creative Victoria Create NSW Albury City

#### Academic

Flying Fruit Fly Circus School Wodonga Middle Years College Wodonga Senior Secondary College NICA (Swinburne University)

#### Marketing

Ian Sutherland Photography
OGA Creative Agency
Nomad Films
Regent Cinemas

#### **Presenting**

Albury City
The Cube Wodonga
City of Wodonga
Arts on Tour

#### **Business**

Best Western Plus Hovell Tree Inn Biteit Findex Sports & Spinal Albury

#### **Affiliations**

Albury Business Connect
Arts8
FEDEC
Live Performance Australia

#### **Scholarships**

Neil McDermott Noel Tovey Best Western Hovell Tree Inn Borderville

#### **Projects**

Girls with Altitude was supported by the Australian Government through the Australia Council for the Arts, its arts funding and advisory body; the NSW Government through Create NSW and the Victorian Government through Creative Victoria.

TEMPO was supported by the Australian Government through the Office for the Arts and the Victorian Government through Creative Victoria.

Borderville was supported by Albury City as part of the NSW Government Reconnecting Regional NSW – Community Events Program and the Wodonga Council.

Circus Passport was supported by the Regional Arts Fund, an Australian Governtment initiative supporting the arts in regional, remote and very isolated Australia.

Burranha Bila Buraay was supported by the NSW Government through the Building Stronger Communities initiative.

The Borderville Theatre construction project is supported by the NSW Government through the Creative Capital Fund, Joss Construction, JWP Architects and Albury City.















